

Purple Mash Computing Scheme of Work: Knowledge Organisers

Unit: 3.1 Coding

Key Learning

- To understand what a flowchart is and how flowcharts are used in computer programming.
- To understand that there are different types of timers and select the right type for purpose.
- To understand how to use the repeat command.
- To understand the importance of nesting.
- To design and create an interactive scene.

Key Resources











Key Vocabulary

Action

The way that objects change when programmed to do so. For example, move or change a property.

Background

In 2Code the background is an image in the design that does not change.

Click Event

An event that is triggered when the user clicks on an object.

Command

A single instruction in a computer program.

Alert

This is a type of output. It shows a pop-up of text on the screen.

Bug

A problem in a computer program that stops it working the way it was designed.

Code

Writing the code for a computer program.

Debug/Debugging

Fixing code that has errors so that the code will run the way it was designed to.

Algorithm

A precise step by step set of instructions used to solve a problem or achieve an objective.

Button

A type of object that responds to being clicked on.

Collision Detection Event

The event of two objects colliding.

Need more support? Contact us:

Tel: +44(0)208 203 1781 | Email: support@2simple.com | Twitter: @2simplesoftware





Unit: 3.1 Coding

Event

An occurrence that causes a block of code to be run. The event could be the result of user action such as the user pressing a key (when Key) or clicking or swiping the screen (when Clicked, when Swiped). In 2Code, the event commands are used to create blocks of code that are run when events happen.

Nesting

When coding commands are put inside other commands. These commands only run when the outer command runs.

Properties

These determine the look and size of an object. Each object has properties such as the image, scale and position of the object.

Sequence

When a computer program runs commands in order.

Turtle Object

A type of object in 2Code that moves by coding angles of rotation and distance to move.

Key Vocabulary

Flowchart

A diagram which represents an algorithm.

Input

Information going into the computer. Can include moving or clicking the mouse, using the keyboard, swiping and tilting the device.

Object

Items in a program that can be given instructions to move or change in some way (action). In 2Code Gibbon, these include character, turtle, button, vehicle, animal, food, shape, number, input and label.

Repeat

This command can be used to make a block of commands run a set number of times or forever.

Test

To run the code and observe what happens to identify where there might be bugs in the program.

Implement

When a design is turned into a program using coding.

Interval

In a timer, this is the length of time between the timer code running and the next time it runs e.g. every 1 second.

Predict

Use your understanding of a situation to say what will happen in the future or will be a consequence of something.

Run

Clicking the Play button to make the computer respond to the code.

Scene

In 2Code, this is the combination of the background and objects in a program.

Timer

Use this command to run a block of commands after a timed delay or at regular intervals.







Unit: 3.1 Coding

Key Images







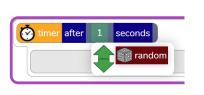


Open, close or share a file.

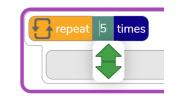
Save your work.

Open design mode in 2Code.

Switch to code mode in 2Code.







Repeat block.

Key Questions

Why is it useful to use a flowchart to design a computer program?

Using a flowchart to design a computer program is helpful as you can see it in its simplest form as inputs and outputs. You can see where the program is going which will prevent mistakes when creating the code.

What does repeat mean in computer programming?

Using the repeat command will make a block of commands run for a set number of timers or forever. These saves rewriting the code many times.

What is the difference between 'timer after' and 'timer every'?

A 'timer after' means after a certain amount of seconds, the action will occur. 'Timer every' means that the action will re-occur every certain amount of seconds on a loop.







Unit: 3.2Online Safety

Key Learning

- To know what makes a safe password.
- To learn methods for keeping passwords safe.
- To understand how the Internet can be used in effective communication.
- To understand how a blog can be used to communicate with a wider audience.
- To consider the truth of the content of websites.
- To learn about the meaning of age restrictions symbols on digital media and devices.

Key Resources







2Dos



2Publish Plus

2Blog

2Write

Key Questions

What is a password and why should we keep them safe?

A password is a secret word or phrase that allows a user to access a website. Passwords are like toothbrushes in that they should not be shared with anyone else.

Is everything I read on the Internet true?

Just because something is on the Internet doesn't mean that it is true.

Some people create spoof websites that pretend to be something else such as a bank website or to provide misleading information.

How do I know if I am old enough to play a computer game?

Computer games, like films, are often not suitable for children. PEGI ratings will show how old a person must be to play a game.





Unit: 3.2Online Safety

Appropriate

When using online services such as blogging or sharing information. It's important that users behave appropriately. Users should be truthful, respectful, kind, seek any permissions and report anything they feel uncomfortable with.

Password

A secret word, phrase or combination of letters, numbers and symbols that must be used to gain admission to a site or application such as a website.

Spoof

An imitation of something that appears to look genuine.

Vlog

A personal website or social media account where a person regularly posts short videos.

Key Vocabulary

Blog

A regularly updated website or web page, typically one run by an individual or small group, that is written in an informal or conversational style.

Personal Information

This is information that is personal to someone. For example, their favourite food, their name and age.

Reputable source

Reputable sources are known places or sites that have accurate information. For example, well known news sites or encyclopaedias.

Reliable Source

A source of information that provides thorough, well-reasoned details based on valid evidence.

Website

A set of related web pages located under a single name.

Inappropriate

Behaviour or content online that is upsetting, rude, unkind or makes someone feel unsafe or concerned.

Internet

A global computer network providing a variety of information and communication facilities, consisting of interconnected networks and computers.

Permission

When someone shares or accesses content online, it's important that permission is given if it belongs to someone else or has information about them.

Verify

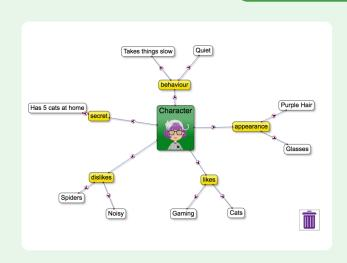
When seeking content online, it is important that a user verifies the information. They can do this by checking other sources and looking for signs that may indicate inaccuracy in the information.







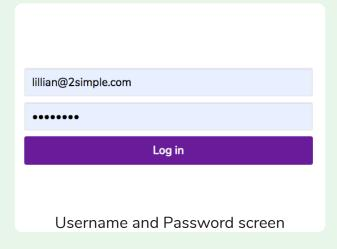
Key Images





2Connect screen with nodes added

2Blog header









Unit: 3.3Spreadsheets

Key Learning

- To use the symbols more than, less than and equal to, to compare values.
- To use 2Calculate to collect data and produce a variety of graphs.
- To use the advanced mode of 2Calculate to learn about cell references.

Key Resources





Key Questions

Explain how you would collect data to find out children's favourite school subjects. What sort of graph would you create?

Label one column 'Subject' and list the subjects in this column. In the cells to the right put in the number of children who like this subject. Use the chart button to automatically create a chart. A pie chart would be a suitable choice.

How can you make a 3 times table machine using the spin tool? Could you use the equals tool to check your answer

Put the spin tool in the left most cell of a row. Type 0 x 3 in the next three cells. Put an equals tool in the next cell in the row. When you spin the spin tool, the question will change. Enter the answer and the equals tool will tell you if it is correct.

Explain how you would locate a cell in the advanced mode?

Cells in advanced mode have rows labelled with numbers, and columns labelled with letters. So, each cell has a number and letter. For example, A1 or D7.





Unit: 3.3Spreadsheets

Advance mode

A mode of 2Calculate in which the cells have references and can include formulae.

Data

A collection of information, especially facts or numbers, obtained by observation, questions or measurement to be analysed and used to help decision-making.

Less Than

This symbol shows that a number to the left of it has less value than one to the right.

Pie Chart

A circular chart divided into segments which each represent a part of the total amount.

Spreadsheet

A computer program that represents information in a grid of rows and columns. Any cell in the grid may contain either data or a formula that describes the value to be inserted based on the values in other cells.

Key Vocabulary

Bar graph

A chart that uses bars to show quantities or numbers, so they can be easily compared.

Cell Address

Every **cell** has an address. This can be found by reading the **column** letter then **row** number.

Columns

Lettered, vertical reference points for the cells in a spreadsheet.

More Than

This symbol shows that a number to the left of it has greater value than one to the right.

Quiz Tool

This can be used after the equals sign or instead of a number in a calculation. If you input the correct answer it will disappear.

Table

An organised display of information laid out in rows and columns.

Equals

This symbol shows that numbers or number sentences either side are equal in value.

Rows

Numerical, horizontal reference points for the cells in a spreadsheet.

More than, Less than & Equal Tool

This highlights either more than (>), less than (<) or equals (=) symbols according to which numbers are either side of it.

Spin Tool

Clicking on this in a cell will increase or decrease the value in the cell to the right by 1.





Unit: 3.3Spreadsheets

Key Images




Open, close or share a file



Save your work




Open a previously saved file



Increase or decrease spreadsheet size



The 2Calculate toolbox



The 2Calculate control toolbox



Move cell tool




Chart control



Logic



Spin



Equals



Advanced mode



Is less than



Is more than



Is equal to





Unit: 3.4Touch Typing

Key Learning

- To introduce typing terminology.
- To understand the correct way to sit at the keyboard.
- To learn how to use the home, top and bottom row keys.
- To practise typing with the left and right hand.

Key Resources





Key Vocabulary

Posture

The correct way to sit at the computer.

Keys

Buttons that are pressed on a computer keyboard or typewriter. These can be described by their position; bottom row, top row and home row (middle row).

Space bar

The bar at the bottom of the keyboard.

Typing

The action or skill of writing something by means of a typewriter or in this case a computer.

Key Questions

Why should I have a good posture at the computer?

A good posture is important to help you avoid any injuries that come from repeatedly using the computer incorrectly.

Why should I type certain keys with certain fingers?

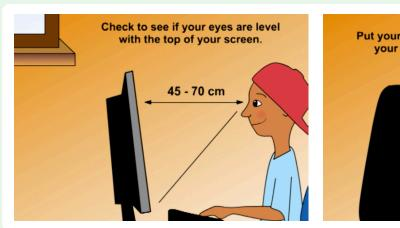
Using specific fingers for specific keys allows you to type more quickly.





Unit: 3.4Touch Typing

Key Images

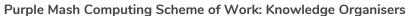




Posture









Unit: 3.5 Email

Key Learning

- To think about different methods of communication.
- To open and respond to an email using an address book.
- To learn how to use email safely.
- To add an attachment to an email.
- To explore a simulated email scenario.

Key Resources









2Email

2Do It Yourself

Key Questions

What is email?

Email is a method of sending electronic communication from one device to another.

What should I do if I receive an email that makes me upset or scared?

If you are at school, you should tell the teacher immediately. If you receive the message at home, then you should tell a parent or guardian.

What information can I send in an email?

As well as sending a message, files such as photographs, videos, music and other resources can be attached to the email and sent to the receiver.





Unit: 3.5 Email

Address book

A list of people who you regularly send an email to.

CC

A way of sending a copy of your email to other people so they can see the information in it.

Email

(Electronic Mail) An Internet service that allows people who have an email address to send and receive instant electronic letters.

Personal Information

Identifying information about yourself such as your name, address and telephone number.

Key Vocabulary

Attachment

A file, which could be a piece of work or a picture, that is sent with the email.

Communication

The sharing or
exchanging of
information by
speaking, writing, or
using some other
medium such as email.

Inbox

The folder where new emails go into when they are received.

Save to draft

Allows you to compose an email and save it to draft folder to review later before sending.

BCC

Blind Carbon Copy: A way of privately sending a copy of your email to other people so they can see the information in it, without the recipient knowing.

Compose

To write or create something.

Password

A secret word, phrase or combination of letters, numbers and symbols that must be used to gain admission to a site or application such as email.

Trusted Contact

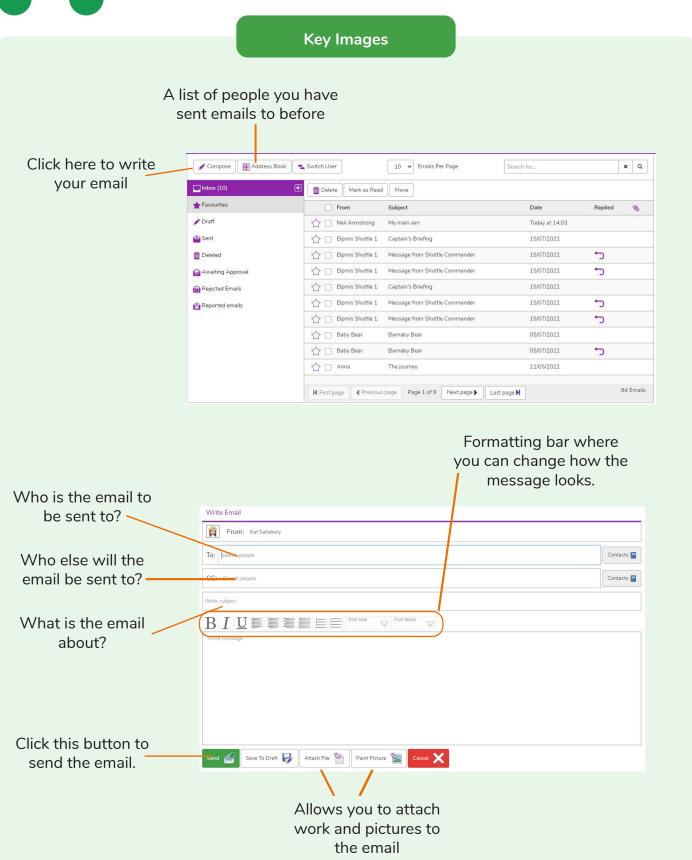
A person who you know and trust, making an email from them safe to open.





Purple Mash Computing Scheme of Work: Knowledge Organisers

Unit: 3.5 Email









Unit: 3.6Branching Databases

Key Learning

- To sort objects using just 'yes' or 'no' questions.
- To complete a branching database using 2Question.
- To create a branching database of the children's choice.

Key Resources





2Question

Key Vocabulary

Binary Tree

Another name for a branching database.

Database

A collection of data organised in such a way that it can be searched, and information found easily. Database usually refers to data stored on computers.

Branching database

Used to classify groups of objects. It is used to help identify the objects by answering questions with either 'yes' or 'no'. Branching databases can also be called binary trees.

Data

A collection of information, especially facts or numbers, obtained by observation, questions or measurement to be analysed and used to help decision-making.

Debugging

The process of identifying and removing errors from computer hardware or software.





Unit: 3.6Branching Databases

Key Questions

What is meant by data?

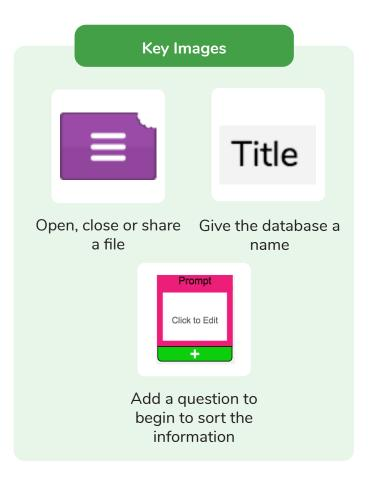
Facts about something; data can be words, numbers or pictures. For example, the class register contains data about the names, addresses and attendance of the children in the class.

What is a database?

A collection of data organised in such a way that it can be searched, and information found easily. Database usually refers to data stored on computers.

What is a branching database?

Used to classify groups of objects. It is used to help identify the objects by answering questions with either 'yes' or 'no'. Branching databases can also be called binary trees.





Tel: +44(0)208 203 1781 | Email: support@2simple.com | Twitter: @2simplesoftware





Unit: 3.7Simulation

Key Learning

- To consider what simulations are.
- To explore a simulation.
- To analyse and evaluate a simulation.

Key Resources





2Simulate

Key Questions

What is a computer simulation?

A program that models a real-life situation. They let you try things out that would be too difficult or dangerous to do in real life.

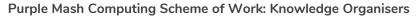
What kind of simulations are there?

Some simulations represent dangerous situations for training such as flying in space, carrying out medical operations or piloting an aeroplane. Others simulate activities for fun, such as racing simulations.

Are there any problems with simulations?

Simulations are often too simple; and unexpected problems can still occur in real life that are difficult to simulate. Simulations can also be very expensive.

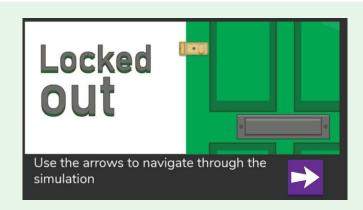






Unit: 3.7Simulation

Key Images



Locked Out

A lively dog causes problems for Mariza, her baby brother Sam and her mum.



The Dark Side of Elpmis

Trainee astronauts get ready for a mission to the planet Elpmis.

Analysis

A detailed examination of something.

Modelling

The act of representing something, often on a smaller scale.

Key Vocabulary

Simulation

A program that models a real-life situation. They let you try things out that would be too difficult or dangerous to do in real life.

Evaluation

To judge the value, condition or effectiveness of something.

Decision

The act or result of making a choice after careful thought.





Unit: 3.8 Graphing

Key Learning

- To enter data into a graph and answer questions.
- To solve an investigation and present the results in graphic form.

Key Resources





Key Vocabulary

Axis

A fixed horizontal or vertical reference line for the measurement of coordinates or to plot data in a graph.

Data

A collection of information, especially facts or numbers, obtained by observation, questions or measurement to be analysed and used to help decision-making.

Row

Horizontal (across the page) divisions of a piece of work.

Chart

A diagram that represents data. Charts include graphs and other diagrams such as pie charts or flowcharts.

Graph

A diagram that represents data. There are specific layouts for graphs including bar graphs and line graphs.

Sorting

Organising data by a rule such as alphabetical or numerical.

Column

Vertical (down the page) divisions of a piece of work.

Investigation

A formal inquiry or systematic study.

Tally Chart

A way of recording how often something happens by counting in fives.

Need more support? Contact us:

Tel: +44(0)208 203 1781 | Email: support@2simple.com | Twitter: @2simplesoftware

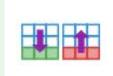




Unit: 3.8 Graphing

Key Images









Insert the name of the graph here.

Add and remove a row from the table.

Vertical Bar Chart

Horizontal Bar Chart









Block Graph

Line Graph

Pie Chart

Data entry table

Key Questions

What is a graph?

A diagram representing part of a set of data.
Graphs can be drawn by hand or on the computer.
There are different types of graphs.

What are the frame lines on the graph called?

They are the axes. The axis that goes up and down (vertical) is called the 'y' axis and usually shows the amount. The axis that goes across (horizontal) is called the 'x' axis and shows what is being measured.

What different kinds of graphs are there?

There are lots of different types of graphs including line graph, bar chart and pie chart.





Purple Mash Computing Scheme of Work: Knowledge Organisers

Unit: 3.9

Presenting with Microsoft PowerPoint

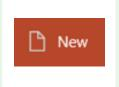
Key Learning

- To understand the uses of PowerPoint.
- To create a page in a presentation.
- To add media to a presentation.
- To add animations to a presentation.
- To add timings to a presentation.
- To use the skills learnt to design and create an engaging presentation.

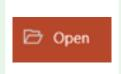
Key Resources



Key Images



Open a new document



Open an existing document



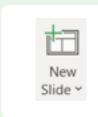
Save your work



Undo key



Font Category




Insert a new slide



Insert a text box



Home tab where many editing tools are found



Insert a picture

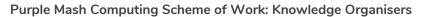


Design tab where you can find readymade design templates



Insert tab where you can add an object such as a picture or







Unit: 3.9

Presenting with Microsoft PowerPoint

Key Vocabulary

Animation

The process of adding movement to still objects.

The style of the border around text or an object including the colour, thickness and dashes.

Border Properties

Font formatting

Changing the appearance of text on the screen.

Layer

Describes which objects appear in the front (foreground) of a slide and which appear behind other objects.

Media

Information in the form of words, sounds, numbers, images, or graphics in electronic, print or broadcast form.

Presentation

A visual way of displaying information to an audience that is clear and engaging. It can contain text, images, animation and videos.

Slide

A single page within a presentation.

Transition

How a slide moves from one to the next.

Slideshow

A collection of pages arranged in sequence that contains text and images to present to an audience.

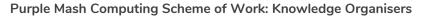
Text box

An object that can be inserted into a piece of work in a program that allows the user to input text.

WordArt

A way of changing the appearance of text often using decorative shapes.







Unit: 3.9

Presenting with Microsoft PowerPoint

Key Questions

What is a presentation program used for?

A presentation program is used to present information to an audience in an engaging way, such as including text, pictures and videos. PowerPoint is an example of a presentation program.

How do you add a transition to a presentation?

Click on 'Transitions' at the top of the screen and select the transition you wish to use. You can preview the transition by pressing 'preview' on the left-hand side.

What features can you use to make a presentation more engaging?

You can give your presentation an engaging look and feel by using different fonts, colour schemes and using an interesting layout. Adding pictures, sound, and videos would also make a presentation more interesting to an audience. Using animations and interesting transitions between slides would also be engaging.



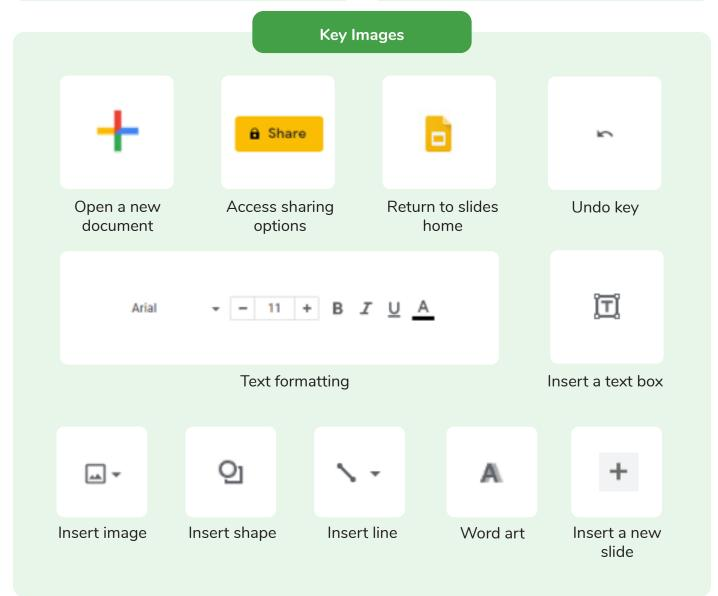


Presenting with Google Slides

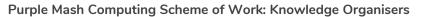
Key Learning

- To understand the purpose of the Slides tool.
- To add slides to presentations.
- To add media to presentations.
- To format text appropriately.
- To add shapes and lines to enhance a presentation.
- To use the skills learnt to design and create an engaging presentation.











Unit: 3.9

Presenting with Google Slides

Key Vocabulary

Animation

The process of adding movement to still objects.

Border Properties

The style of the border around text or an object including the colour, thickness and dashes.

Font formatting

Changing the appearance of text on the screen.

Layer

Describes which objects appear in the front (foreground) of a slide and which appear behind other objects.

Media

Information in the form of words, sounds, numbers, images, or graphics in electronic, print or broadcast form.

Presentation

A visual way of displaying information to an audience that is clear and engaging. It can contain text, images, animation and videos.

Slide

A single page within a presentation.

Transition

How a slide moves from one to the next.

Slideshow

A collection of pages arranged in sequence that contains text and images to present to an audience.

Text box

An object that can be inserted into a piece of work in a program that allows the user to input text.

WordArt

A way of changing the appearance of text often using decorative shapes.







Unit: 3.9

Presenting with Google Slides

Key Questions

What is a presentation program used for?

A presentation program is used to present information to an audience in an engaging way, such as including text, pictures and videos. Google Slides is an example of a presentation program.

How do you add a transition to a presentation?

Click on 'Transitions' at the top of the screen and select the transition you wish to use from the Motion menu. Choose the speed that you think will look best.

What features can you use to make a presentation more engaging?

You can give your presentation an engaging look and feel by using different fonts, colour schemes and using an interesting layout. Adding pictures, sound, and videos would also make a presentation more interesting to an audience. Using animations and interesting transitions between slides would also be engaging.

